Interpret charts



The pictogram shows the number of ice creams sold in a shop.

Ice cream flavour	Number of ice creams sold		
vanilla			
chocolate			
strawberry			
mint choc			

Key	
-----	--

= 2 ice creams

a) How many vanilla ice creams were sold?



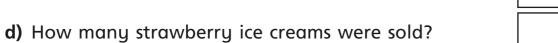
b)



The shop sold 6 chocolate ice creams.

What mistake has Annie made	What	mistake	has	Annie	made?
-----------------------------	------	---------	-----	-------	-------

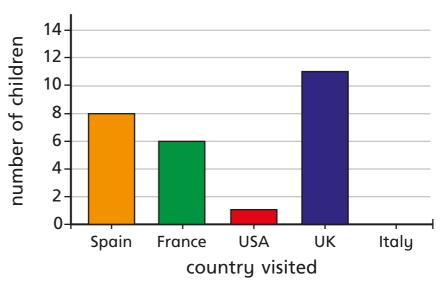
c) How many chocolate ice creams were sold?



e) Seven mint choc ice creams were sold. Complete the pictogram to show this.



2 The bar chart shows the number of children who went on holiday to some different countries.



a) Complete the table using the information in the bar chart.

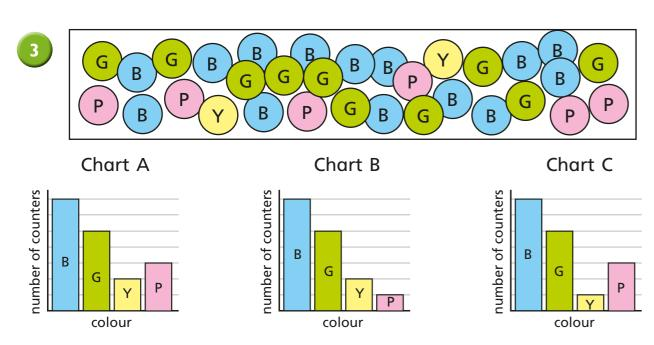
Country	Number of children visiting
Spain	
France	
USA	
UK	
Italy	

b) Complete the pictogram using the information in the bar chart.

Country	Number of children visiting
Spain	
France	
USA	
UK	
Italy	



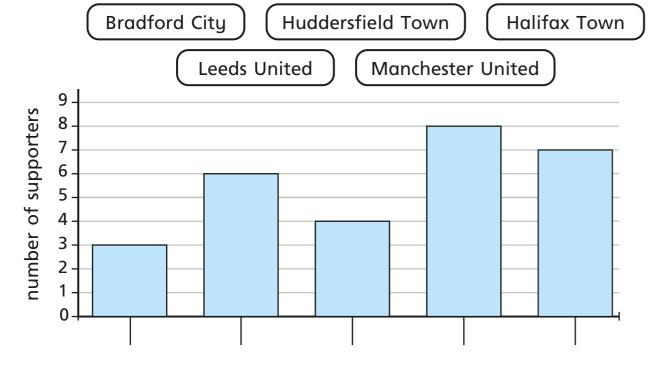


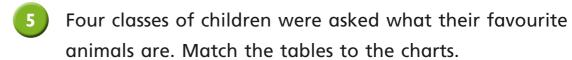


Which chart best represents the picture?

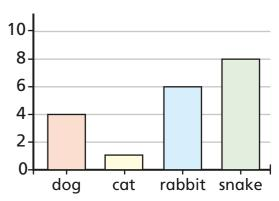
Talk to a partner about the reasons for your choice.

- 4 Use the clues to label the bar chart.
 - The number of Huddersfield Town supporters is half the number of Halifax Town supporters.
 - More people support Halifax Town than support any other team.
 - More people support Manchester United than Leeds United.
 - There is 1 less supporter of Bradford City than Halifax Town.





Class A		
dog	8	
cat	2	
rabbit	7	
snake	12	



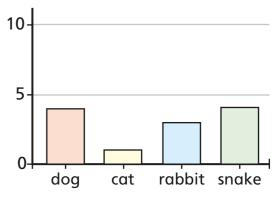
Class B		
dog	4	
cat	1	
rabbit	3	
snake	4	

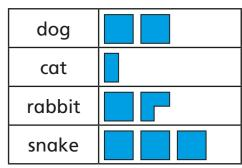
dog	
cat	
rabbit	
snake	



311	u			
Key	=	4 c	hildre	'n

Class D		
dog	8	
cat	2	
rabbit	7	
snake	3	





Key = 4 children

